

March 2018

2017 Annual Results Presentation

Thomas Haeberle, Chief Executive Officer Ralf ter Haar, Chief Financial Officer



Disclaimer



These materials have been prepared by URENCO Limited ("URENCO"). Any person or entity considering making any investment based upon information contained in these materials should ensure that they are properly, independently and professionally advised. These materials were designed for use by specific persons familiar with the business and affairs of URENCO and its subsidiaries and should be considered only in connection with other information, oral or written, provided by URENCO (or any subsidiary) herewith. These materials are not intended to provide the sole basis for evaluating, and should not be considered as a recommendation with respect to, any transaction or other matter

The information in these materials, which does not purport to be comprehensive, has been provided by URENCO and has not been independently verified. While this information has been prepared in good faith, no representation or warranty, express or implied, is or will be made and no responsibility or liability is or will be accepted by URENCO or any of the URENCO's subsidiaries or by any of their respective officers, employees or agents in relation to the accuracy or completeness of these materials or any other written or oral information made available to any interested party or its advisers and any such liability is expressly disclaimed.

Certain statements contained in these materials, including any descriptions or statements regarding the possible future results of operations, any statement preceded by, followed by or which includes the words "believes". "expects". "intends". "will", "may", "anticipates", or similar expressions, and other statements that are not historical facts, are or may constitute "forward looking statements". Because such statements are inherently subject to risks and uncertainties, actual results may differ materially from those expressed or implied by such forward-looking statements. Such risks and uncertainties include but are not limited to (a) risks and uncertainties relating to the nuclear industry, consumer demand, political and economic conditions and government regulation and (b) such other risks and uncertainties as are detailed herein. All written and oral forward-looking statements attributable to URENCO are expressly qualified in their entirety by the cautionary statements set forth in this paragraph, and accordingly any person or entity reviewing these materials should not rely on such forward-looking statements.

URENCO gives no undertaking to provide recipients of these materials with access to any additional information or to update these materials or any additional information, or to correct any inaccuracies in it which may become apparent.



Today's speakers







- · Appointed December 2015.
- Previously served as President and CEO of Infracor GmbH and as President of Degussa's Methacrylates, Building Blocks and Industrial Chemicals Business Units.
- Appointed to the Board of Evonik Degussa GmBH and Evonik Industries AG.
- More than 25 years' experience in the chemicals industry.
- PhD in Chemical Reaction Engineering from the University of Erlangen-Nürnberg.

Ralf ter Haar Chief Financial Officer



- · Appointed November 2014.
- Previously worked as Senior Vice
 President and Corporate Controller at NXP Semiconductors and CFO Asia

 Pacific for Alcatel-Lucent.
- More than 25 years' experience in the energy sector, high tech industries and banking.
- Holds an MSc in economics and an LLM in business law from the Erasmus University Rotterdam.



Agenda



- CEO's Review
 - 2017 Annual Results
 - Outlook
 - Q&A

2017 Highlights



- Improved safety record and good operational performance.
- Revenue of €1,927 million, up 1.8% on 2016, supported by our long-established contract order book of €12.7 billion.
- EBITDA of €1,250 million, up 6.8% on 2016, reflecting increased revenue, slightly higher net costs for tails provisions and lower operating costs.
- Net income of €515 million compared to €284 million* in 2016 due to higher EBITDA, lower depreciation and significantly lower FX related losses on financing activities.
- Capital expenditure reduced, reflecting lower levels of spend on our enrichment assets and TMF nearing completion.
- Market continues to be challenging but good progress on strategic implementation.



URENCO enrichment capacity





Almelo, The Netherlands Current capacity: 5.3 million SWU/a



Gronau, Germany Current capacity: 4.3 million SWU/a



Capenhurst, UK Current capacity: 4.7 million SWU/a



Eunice, New Mexico
Current capacity:
4.8 million SWU/a

- URENCO has a diverse asset base with strong operational performance.
- The enrichment industry has high barriers to entry:
 - Politics, technology and costs limit the number of potential enrichers;
 - Many customers tend to spread their business across several enrichment providers and consider URENCO Europe and URENCO USA (LES) as two suppliers.
- Group capacity: 18.8 million SWU/a with expansion now complete.



Strategic direction



Optimise the way we do business

Creating a more efficient, streamlined and productive organisation

Ensure we remain a global leader in enrichment services

Delivering sustained commercial success while maintaining our presence and influence within the global industry

Expand URENCO's high-tech capabilities to more broadly serve the nuclear industry

Making best use of our technical expertise and centrifuge technology to meet customers' changing needs

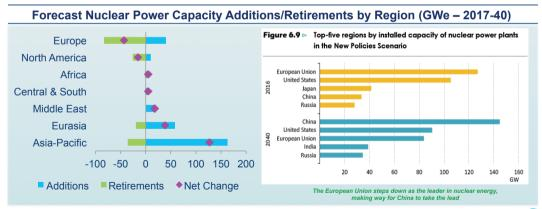
- Good progress on strategic implementation designed to make best use of our current financial strength to future proof the business.
- On target to achieve €300 million of cash savings by end of 2019.
- New contracts agreed in 2017 with future opportunities in enrichment and uranium sales.
- Due diligence carried out on several possible ventures and continued investment in non-enrichment activities.



Nuclear power market potential



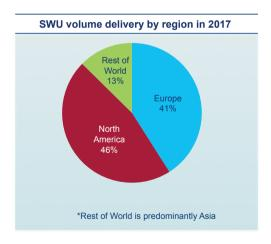
- In the long term, URENCO remains confident that the global nuclear industry will continue to grow, although near-term growth is concentrated in China.
- Our strategy is to ensure that we are well positioned to be part of that global market growth.



Our global reach



- We supply more than 50 customers in 19 countries.
- All customer delivery commitments were achieved again this year.







Political risks



UK and BREXIT

- The UK will exit from the Euratom treaty and a replacement is being negotiated.
- With two plants in mainland Europe, one in the UK and one in the USA, we will
 be able to offer diversity and security of supply to our customers from inside
 and outside the EU.

Germany – nuclear industry

- The Federal Ministry for the Environment has published a legal assessment of the preconditions under which the continued production of nuclear fuel in Germany could be challenged.
- We are engaging with all relevant parties and we are confident we can
 demonstrate that we are a long term, sustainable operation in Germany and will
 further build on Germany's impressive technological capabilities. We continue
 to be focussed on our operations and our priority remains to deliver a
 consistent, high quality service to our customers.

US – energy policy

• The US Government has policy to support nuclear energy generation in the US.



Sustainability agenda











- Our Sustainability programme balances our long term strategic and commercial goals with the interests of society and the environment.
- Six key areas of focus.
- Best practice in reporting standards (GRI).
- Key focus areas for 2017:
 - Safety;
 - Diversity and Inclusion.



Tails Management Facility (TMF)



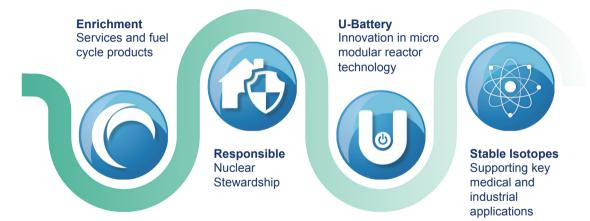
- Our investment in the TMF at our UK site underlines our commitment to responsible uranium stewardship.
- URENCO will store, process and deconvert depleted uranium hexafluoride (UF₆) to stable uranium oxide (U₃0₈).
- Construction is nearing completion and testing is underway.
- We anticipate commissioning in late 2018.





Long term partner to the nuclear industry





...whilst maintaining security of supply



Agenda



CEO's Review



- Outlook
- Q&A



Financial summary 2017 vs. 2016 (€ million)



Year ended 31 December	2017	2016
Revenue	1,927	1,893
EBITDA	1,250	1,170
EBITDA margin %	64.8%	61.8%
Income from operating activities (pre-exceptional items)	872	693
Net Income (pre-exceptional items)	515	284
Net income margin % (pre-exceptional items)	26.7%	15.0%
Exceptional items (pre-tax)	-	(793)
Net income / (loss)	515	(456)
Capital expenditure	299	408
Cash generated from operating activities	1,314	1,226
Net debt	2,105	2,618

Note

1. Exceptional items comprised US operations impairment charge and group wide restructuring provision totaling €793 million pre-tax and €740 million post-tax





Financial summary 2015 – 2017 (€ million)





*2016 Net Income of €284 million is shown before exceptional items of €740 million (post-tax). After exceptional items, URENCO reported a Net Loss of €456 million in 2016. There were no exceptional items in 2017.



Revenue

(€ million)



 Revenue increase driven by: (i) additional SWU and uranium volumes, more than offset by lower average unit revenues and currency hedge settlements and (ii) net fair value gains on uranium related commodity contracts.





EBITDA (€ million)



EBITDA in 2017 increased by €80 million (6.8%) over 2016 driven by:
 (i) increased revenues; (ii) lower operating and administrative expenses and (iii) slightly higher net costs for tails provisions.





Net income

(€ million)



- Lower depreciation due to two key factors: (i) increase in estimated useful life of centrifuges, and (ii) impairment charge taken on USA operations in 2016.
- Lower FX translation losses reflect increased hedging and lower FX volatility.





Taxation

(€ million)



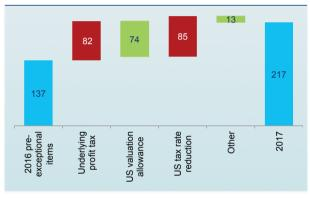
Consolidated tax charge

- Tax charge was €217 million (2016: €137 million pre-exceptional items).
- · Higher taxable profit.
- Valuation allowance credit arising from an increase in the estimated useful life of centrifuges.
- Lower future US tax rates, reduce benefits from Deferred Tax Assets.

US tax reform

 Lower US tax rates will benefit URENCO through lower cash tax payments (following utilisation of brought forward tax losses).

Tax charge – year on year movement



Cash tax paid

- Substantial tax payer in Europe.
- Cash tax paid of €123 million (2016: €117 million) is below the income statement tax charge due to non-cash deferred tax.



Cash flow & Net debt

(€ million)



- Cash generated from operating activities improved by €88 million, driven by favourable operating costs and working capital movements.
- Capital expenditure is €108 million lower than prior year.
- Net debt reduced by €513 million.

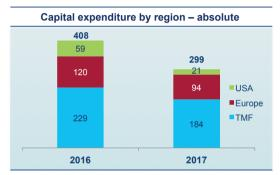




Capital expenditure

(€ million)





Capital expenditure by region - relative

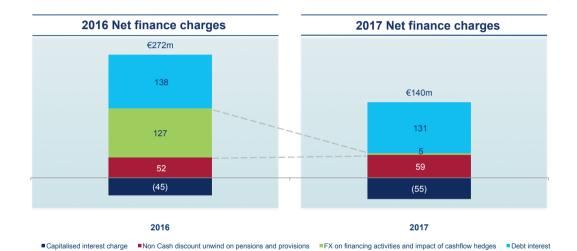


- Commissioning of TMF expected in late 2018, following construction delays.
- Reduced level of sustainable capital expenditure on enrichment assets.
- From 2018, capital expenditure will have a much lower run rate.
- Efficient capital allocation and expenditure is a key element of Strategy 2020.



Group net finance charges (€ million)





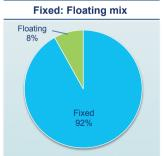
K	ey credit ratios:	2016	2017	
•	Funds Flow from Operations / Total Adjusted Debt (FFO/TAD)	22.0%	30.5%	
•	EBITDA / Interest cover	6.1x	6.6x	

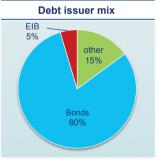


Debt structure – 31 December 2017













Liquidity and Financial Policy



- Liquidity
 - €750 million committed revolving credit facility (RCF) maturing 2022 undrawn at December 2017, extended by one year.
 - €360 million of new bilateral facilities, €175 million drawn at year end.
 - €362 million Eurobond, €114 million private notes repaid at maturity and €320 million of EIB loans prepaid.
 - Cash balance €59 million at 31 December 2017.
- Maintain strong investment-grade credit rating and healthy capital ratios in order to support long term business success.
 - Moody's Baa1 (stable)
 - S&P BBB+ (stable)
- Financial Policy
 - Dividend payments should not normally exceed earnings and be set to protect BBB+ / Baa1 credit rating and only higher if ratings headroom exists.



Agenda



- CEO's Review
- 2017 Annual Results



Q&A

Outlook





- Contract order book provides long term visibility and financial stability.
- Strong net cash flow.
- Continued engagement on political risks.
- Good progress on strategic implementation.

URENCO is well placed to sustain its position as a reliable long term partner to the nuclear industry.



Agenda



- CEO's Review
- 2017 Annual Results
- Outlook



Q&A

Questions & Answers





Contacts



Jayne Hallett

Director, Corporate Communications, PR & Sustainability +44 1753 660660

Jayne.Hallett@urenco.com

Gerard Tyler

Group Treasurer +44 1753 660660 Gerard.Tyler@urenco.com

URENCO Limited Sefton Park Stoke Poges Bucks SL2 4JS

Appendix

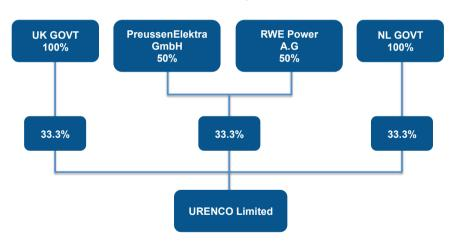




Company ownership



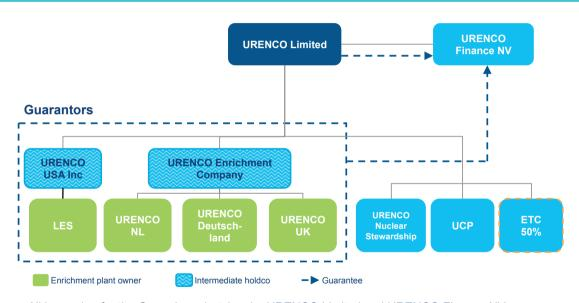
URENCO Group Structure





Group structure



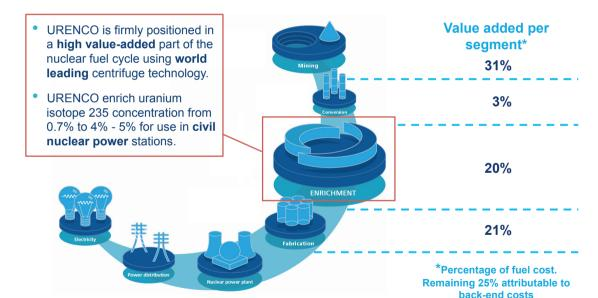


- All borrowing for the Group is undertaken by URENCO Limited and URENCO Finance NV
- Repayment of the EMTN programme is guaranteed by URENCO Limited and certain key subsidiaries¹



Global nuclear market overview





Notes

1. All percentages are approximate

2. Based on typical 1,000MWe reactor operating on 18 month cycle and average reported prices for 2016.



Our role in the nuclear industry – the enrichment process



